

# Hey, good-looking...

Enhance the beauty of your home with an exterior door that combines the beauty of timber with all the benefits of modern materials. Great, long-lasting looks and a reassuring 'clunk' when you close the door tells you immediately that not all doors are the same.

Made from glass reinforced polymer (GRP), our composite doors provide class-leading security and insulation standards, in a made-to-measure package that's virtually maintenance-free and as tough as nails.

With a vast range of styles, glazing options and design details to choose from, you can personalise your door completely - and once fitted, it will look sensational for years to come.

Good looks that last mean composite doors require no rubbing down, painting or varnishing and they won't swell, warp or rot, whatever the weather. They're also highly resistant to dents and scratches, so they'll look every bit as good in 5 or even 10 years' time.





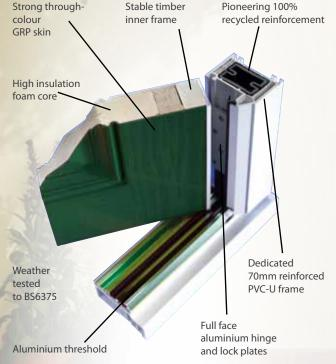




BSI7412



#### **Door construction**





#### **Secured by Design**



#### **Official Police Security Initiative**

Secured by design option available

Anti-Bump, Anti-Pick, Anti-Drill, Anti-Snap, Anti-Extraction.


BSI's highest Kitemark ratings BS6375 & PAS24

# Make sure you're safe and secure

We want you to relax in the knowledge that choosing our composite doors means you have specified the best security possible for your home.

The reassuring 'clunk' when you shut the door tells you we mean business. Our Kitemarked hardware assures quality and a testing regime that simulates all forms of attack, including methods such as crow bar, sledge hammer and credit card, and guarantees deterrent over many years to come. Multipoint hooked door locks secure the door firmly and fast - top, middle and bottom - and specialist anti-bump cylinders will put off even the most determined unwelcome visitor to your home.

Tested to comply with the Security Standard BS 6375, PAS 023 and PAS 024, the security we provide is positively recognised by leading British insurance companies.



### It's time to choose your door



2 panel 2 arch



2 panel 2 angle



2 panel 2 glazed



4 panel moon



2 panel arch



2 panel half-glazed



2 panel 2 glazed moon



6 panel solid



4 panel 2 glazed



4 panel sunburst



2 panel half-glazed lattice



2 panel arch lattice



4 panel solid



Cottage solid



2 panel 4 glazed



Cottage 4 square

#### **Door Colour**



White



Black

Oak

Rosewood



Red





Green

#### Frame Colour



Plain White



Oak





Rosewood

#### Glass patterns available on standard lead-time





Clear Stippolyte



Cotswold

Further backing glass options may be available. Lead-times may vary.

#### Hardware colour options



Gold Black



Chrome



# The right lines

## **Style A** 2 panel 2 arch

featured here in Green with Murano glass and Gold hardware

#### Sidescreens add that special touch

Sidescreens complement your door and give wider entrances a grander feel, allowing more light into your home.





#### Available glass designs











Crystal Bohemia\*



Crystal Harmony\*





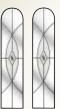


Brass Art Clarity+



Zinc Art Elegance+



























# A lovely angle

## **Style B** 2 panel 2 angle

featured here in Rosewood with Crystal Bohemia glass and Gold hardware


#### Sidescreen option

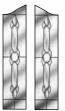


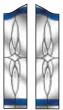
#### Available glass designs













Blue, Green, Red

Murano\* Blue, Green, Green















Frame Colour (white inside)







## It's a tradition

## **Style C** 2 panel 2 glazed

featured here in Black with Simplicity glass and Chrome hardware

#### Sidescreen option





#### Available glass designs

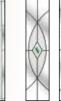













Simplicity<sup>+</sup>

Diamond Cut+







Crystal Harmony\*







#### **External Door Colour**

(white inside)



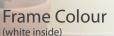


















# Modern elegance

#### Style D 4 panel 1 arch

featured here in Green with Crystal Bohemia glass and Gold hardware

#### Available glass designs



Simplicity<sup>+</sup>



Dia



Diamonds\*



Flaur



Crystal Bohemia\*



emia\*



Murano\*



Brass Art Clarity+



Zinc Art Elegance+



Fusion Ellipse\*

#### External Door Colour (white inside)















#### Frame Colour









Beauty and style

## Style E 2 panel 1 arch

featured here in Blue with Brass Art Clarity glass and Chrome hardware

#### Available glass designs









Diamond Cut+









Crystal Bohemia\*

Crystal Harmony\*

Brass Art Clarity





Zinc Art Elegance+ Diamonds\*





















# Be enlightened

## **Style F** 2 panel half-glazed

featured here in White with Fleur glass and Black hardware

#### Available glass designs











Diamonds\*

Diamond Cut+

Fusion Ellipse\*









Crystal Bohemia\*

Crystal Harmony\*





Zinc Art Elegance+

#### **External Door Colour**

(white inside)















#### Frame Colour (white inside)







### Natural classic Available glass designs **Style G** 2 glazed 1 arch Murano\* featured here in Oak with Brass Art Clarity glass and Gold hardware Brass Art Clarity<sup>+</sup> Zinc Art Elegance+ **External Door Colour** (white inside) Frame Colour (white inside) Plain White

# The classic

## **Style H** 6 panel solid

featured here in Green with Gold hardware





"My door has the traditional look of wood, but it's maintenance-free and packed full of the security features I wanted."























# Simply elegant **Style I** 4 panel 2 glazed

featured here in White with Brass Art Clarity glass and Black hardware

#### Available glass designs









Brass Art Clarity+



























Fusion Ellipse\*

#### **External Door Colour** (white inside)













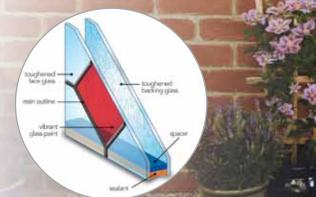


#### Frame Colour (white inside)









# Bright and beautiful

## **Style J** 4 panel sunburst

featured here in Red with Stippolyte glass and Gold hardware



Mr & Mrs Williams "We still can't believe the difference our door has made to our home. It looks beautiful and really stands out from the others in our neighbourhood

The state of the s

#### Available glass patterns





Clear

Stippolyte



Cotswold



























# Flowing lines

## **Style L** 2 panel arch lattice

featured here in White with Stippolyte glass and Chrome hardware

#### Available glass patterns





Clear

Stippolyte



Cotswold





























Mr Archer
"The fact that I'll never have to
paint it and yet it will still look
good for years was one of the
main reasons I chose my new
composite door."













Frame Colour (white inside)







Something special

## **Style T** 2 panel 4 glazed

featured here in Black with Fleur glass and Chrome hardware



#### Available glass designs









































Crystal Harmony\*

#### **External Door Colour** (white inside)















#### Frame Colour (white inside)







# Something

## **Style P**Cottage 4 square

featured here in White with Murano glass and Black cassettes and hardware



# A country classic

#### **Stable Doors**

Featured here in Red with Brass Art Clarity glass and Chrome hardware





#### **Hardware Options**





#### **External Door Colour** (white inside)













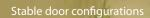



#### Frame Colour (white inside)













## Specifications

#### BS6375 / PAS24 Door Locks

These are "wrap around" faceplate locks in white or brown. The lock is 2 hooks, latch and deadbolt, lever/ lever or split spindle within the same case. It has achieved BS6375 / PAS24 with Profile 22 / Safeware door leaf, profile and hardware specification. The keeps are adjustable for compression.

#### **Door Handles**

These are available in "Resista" PVD Brass and Chrome. All are available in lever/lever option.

#### **Yale Door Anti-Bump Cylinder**

Fitted as standard, this is a Yale Kitemarked anti manipulation cylinder available in Brass or Nickel. To accompany this, a cylinder guard is used to prevent any unauthorised removal or snapping.



#### **Aluminium Threshold**

This has been specifically designed to suit the Profile 22 70mm Composite Door Outer frame. It is cut to size and fitted in from the inside of the outer frame using profile specific connectors (open in only). It is available in silver or gold anodised.

#### **Additional Ancillaries**

To complement this range of hardware we have a suite of letter plates, knockers and numerals to match the PVD Brass and Chrome hardware.

#### **Additional Information**

All Prices subject to VAT at the prevailing rate.

All doors are available in White as standard with colour options available to specific doors at no additional cost. Please refer to individual door designs for colour range options.

Standard lead-times will be approximately five to seven working days.

Choosing a Stippolyte or Cotswold backing glass will improve your lead-time.

Please note the following backing glass will be an additional lead-time. Chantilly, Digital, Everglade, Florielle, Mayflower, Oak, Pelerine and Warwick.

All the information in this brochure is provided for guidance only and is given in good faith, but without warranty or guarantee of any kind, whether implied or expressed.

Colour samples printed in this publication should only be used as a guide and are as accurate as our printing process allows.

™Glass pattern names are the trade mark of Pilkington plc. The images are reproduced and the © copyright of Pilkington plc.

Additional premium on Rosewood and Oak. Internal foil colours are available upon request.

- \* Colour options available on these glass designs.
- + No backing glass available triple-glazed unit.







BSI7590









The world's favourite lock





# Choose a door that's as individual as you are

With our composite doors comes the opportunity to customise your door to exactly the style you want through the specification of hardware.

From spy holes to hinges, letter plates to numerals, and let's not forget the knockers - we offer a chance for you to truly personalise your new door.

Glass adds personality to your door whilst colour, style and finish ensure the ability to complement and enhance any home. With 168 options on style and finish and hundreds more hardware and glass combinations we're confident you'll find the door you want.























#### **Fire doors**

Our fire doors carry the same aesthetics and high performance as our standard product range, but are manufactured to fully comply with Building Regulations and have been independently tested in accordance with BS 476, Part 22, for a 30 minute fire rating.

Our fire doors have been designed for all types of properties, whether they are flats, shared entrances or multiple-entrance homes where Building Regulations stipulate a FD30S fire doorset is required. Some key benefits include:

- ✓ Virtually maintenance free and long lasting.
- ✓ Made from UV/ colour stable GRP that will not crack, fade, Peel or flake.
- Resistant to warping, twisting or bowing and will not dent.
- ✓ Secure and durable.
- ✓ 10-year guarantee.



We're sure our composite door is a product you'll warm to, especially as it provides up to six times more thermal insulation than a traditional timber door.

Independent testing shows you can expect a composite door to last for up to 35 years – typically longer than any other type of external entrance door with significantly lower maintenance costs than more traditional solutions.

Door Type	Expected Life (Years)	Maintenance
Softwood Door	25	Paint, 5 Years
Hardwood Door	35	Paint, 5 Years
Steel Composite Door	30	Wipe Clean
PVC Composite Door	25	Wipe Clean
GRP Composite Door	35	Wipe Clean
PVC Panel Door	20	Wipe Clean

(Information from HAPM (Housing Association Provident Mutual) and BRE (Building Research Establishment))



